

THE IMPORTANCE OF NITROGEN IN THE HEAT TREATING OF FERROUS AND NON-FERROUS METALS AND ALLOYS

Marius VASILESCU, Mircea DOBRESCU

Politehnica University of Bucharest, Romania e-mail: vmarius_sim_pub@yahoo.com, dobrescu.mircea@gmail.com

ABSTRACT

Nitrogen was first used as the base gas for treating and annealing semifinished products of steel. Since then the use of industrial gases has spread to cover the full range of heat treatment processes for ferrous and non-ferrous metals and alloys. This paper is focused on titanium and titanium alloys nitriding but also on the recommended nitrogen process atmosphere for ferrous and non-ferrous metals and alloys.

KEYWORDS: nitrogen, heat treating, steels, titanium

1. Introduction

Many processes can only be performed using a mixture of industrial gases. Table 1 shows a list of some of the most important processes and atmospheres.

It is evident that a wide range of gases is employed, even for the more common treatments. For more specialist applications even more gases can be useful, including oxygen, helium, sulphur hexafluoride and carbon monoxide [1].

Process	Atmosphere	Comments	
Low alloy steel annealing	Nitrogen/ hydrogen	Often non-flammable mixtures	
	Hydrogen	For faster processing in bell furnaces	
Low alloy steel hardening	Nitrogen/ natural gas	Often non-flammable mixtures	
	Nitrogen/ methanol	-	
Stainless steel annealing	Nitrogen/ hydrogen	Zoned for 100% hydrogen in the hot	
	Nitrogen/ Itydrogen	zone	
Copper annealing	Nitrogen/ hydrogen	100% nitrogen for short exposure	
		times	
Aluminium annealing	Nitrogen	Low purity	
Titanium annealing	Argon	-	
Sintering iron-based	Nitrogen/ hydrogen/ water	Zoned	
Carburising	Nitrogen/ methanol/ natural gas	Plus ammonia for carbonitriding	
Ferritic nitrocarburising	Nitrogen/ ammonia/ carbon dioxide -		
Nitriding	Ammonia/ nitrogen	Nitrogen for purge	

Table 1. Recommended process atmospheres

The primary function of the furnace is the treatment of any product to protect it from atmospheric oxidation. A bright product is usually required, but for some processes only protection from gross oxidation is needed. An example of the former is the annealing of copper water pipes or stainless-steel sink tops and an example of the latter is billet reheating prior to forging. The presence of only a few parts per million of oxygen will oxidise almost any

metal at its annealing temperature. Even the highest purity commercially available nitrogen contains one or two parts per billion of oxygen and furnace leaks are inevitable. Therefore, to produce a bright product, this oxygen must be reacted with an active gas such as hydrogen producing H_2O , Eq. 1.

$$1/2O_2 + H_2 \rightarrow H_2O \tag{1}$$



Therefore, the concept of protective atmospheres is to use an inert gas with sufficient hydrogen or other reducing species to prevent adventitious oxygen, originating from air leaks, from oxidizing the work and tarnishing it.

The furnace atmosphere can also be used to modify the surface chemistry of the material. Common thermochemical treatments for steel are all based on the diffusion of carbon and/ or nitrogen into the surface layers of finished or almost finished components to produce the desired properties.

Examples of such processes are carburizing, typically applied to gears to produce a wear-resistant surface layer on a tough core and ferritic nitrocarburising, typically applied to components requiring a combination of wear and corrosion resistance on a cheap, mild steel substrate.

2. Supply technologies

Large users of nitrogen-based atmospheres have generated the required nitrogen onsite by cryogenic distillation, often as a co-product with oxygen. Such plants produce high purity nitrogen at low cost owned and operated by an industrial gas company and the gas is supplied on a contract basis. Typical users of these supply schemes would be steelworks and large aluminium plants.

New developments in cryogenic plant design over the last few years have led to the introduction of small generators, which are installed on a gas user's premises to produce relatively small volumes of nitrogen at high purity. One of the key features of these plants is the use of small amounts of liquid nitrogen to make up the heat balance in their low temperature distillation columns in the place of the expansion turbines used in larger plants. For this reason, these plants are often called "liquid assist" plants.

Non-cryogenic nitrogen generally costs substantially less to produce than nitrogen from liquid assist plants. The residual oxygen means that noncryogenically generated nitrogen is not universally applicable. A list of some of those applications for which it is most suitable is shown in Table 2.

Process	Atmosphere	Comments	
Steel annealing	Nitrogen/ hydrogen	Limited application.	
		Pre-reaction usually required.	
Copper annealing	Nitrogen/ hydrogen	Pre-reaction usually required.	
Aluminium annealing	Nitrogen	Applicable to all grades	
Carburising	Nitrogen/ methanol/		
	hydrocarbon	-	
Austenitic nitrocarburising	Nitrogen/ methanol/ ammonia	-	
Ferritic nitrocarburising	Nitrogen/ ammonia/ carbon	Reduced carbon dioxide	
	dioxide	requirement	
Nitriding	Nitrogen/ ammonia	Purging only	
Decarburising	Nitrogen/ hydrogen	Pre-reaction usually required.	
Copper brazing	Nitrogen/ hydrogen	-	

Table 2. Applications for non-cryogenically generated nitrogen

3. Nitriding of steels and stainless steels with controlled layer

It is classically assumed that only plasma nitriding is able to control all processed parameters in order to regulate the type and nature of the nitriding layer which is built. Recent scientific research has proven, on the other hand, that similar and reproductible results can be obtained with gas

where:

HB – Brinell hardness of titanium alloy;

57 – Pure titanium hardness.

The influence of oxygen and nitrogen on the hardness of titanium is shown in Fig. 1.

nitriding. It is then possible to control the type (alphanitride, lambda-nitride or epsilon-nitride) as well as their respective growth kinetics.

4. Titanium strengthening by impurities action

Among the interstitial elements in titanium such as C, N, O, the strongest effect is produced by nitrogen, followed by oxygen and carbon, Eq. 2.

$$HB = 196\% N + 158\% O + 45\% C + 20\% Fe + 57$$
(2)

When adding simultaneously oxygen and nitrogen or after plasma nitriding in a very low oxygen atmosphere, tensile characteristics are enhanced.



THE ANNALS OF "DUNAREA DE JOS" UNIVERSITY OF GALATI FASCICLE IX. METALLURGY AND MATERIALS SCIENCE N°. 1 - 2019, ISSN 2668-4748; e-ISSN 2668-4756 Article DOI: <u>https://doi.org/10.35219/mms.2019.1.05</u>

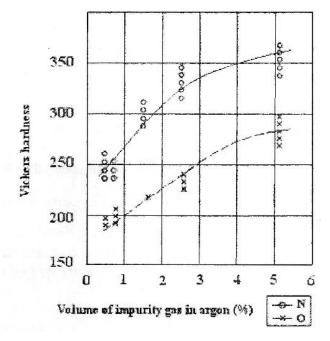


Fig. 1. Vickers hardness of titanium vs. oxygen and nitrogen content

5. Plasma nitriding of titanium

For plasma nitriding of titanium, microhardness is increased with temperature and duration of the

treatment. The best results (1120 μ HV) were obtained in the conditions 850 °C/5 h (Fig. 2) [2].

In Figure 2 is shown the hardness of titanium probe with the distance from probe surface.

By X-Ray Diffraction (Figure 3 we identified two hard compounds TiN (δ)CFC and Ti₂N (ϵ)_{tetragonal}.

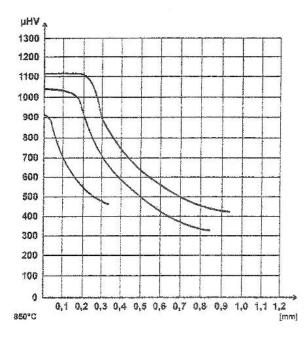


Fig. 2. Hardness of Ti after nitriding (850 °C) vs. the distance from probe surface



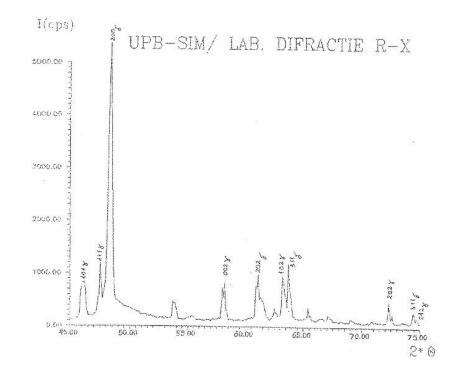


Fig. 3. X-Ray Diffraction Pattern after Titanium Nitriding (850 °C)

6. Oxy-nitriding of titanium

Because of the difficult control of nitriding process, some probes underwent oxidation. In spite of these facts, oxy-nitriding produces a higher microhardness (1300 μ HV) in the condition 850 °C/2÷3 h. The duration of oxy-nitriding didn't influence hardness significantly [3].

By X-Ray Diffraction we identified an oxynitride TiNO with CFC cell.

To increase the strength properties of titanium, oxygen content varies in the range 0.1-0.2% [4].

A slow solution treatment temperature followed (after quenching) by an aging at low temperature (540 °C) produced a fine α – grain with the best tensile properties [5].

A simultaneous presence of small quantities of nitrogen (0.08%) and oxygen ($\leq 0.34\%$) increase tensile strength of Ti-6Al-3.5Mo-1.7Zr-0.2Si alloy as is shown in Table 3.

Alloy	Sample No.	N (wt.%)	O (wt.%)	TS (MPa)	
				Initial (heat treated)	After plasma nitriding
Ti-1.3Mo-1.5Ni-0.7W	1	0.07	0.27	923	1000
	2	0.04	0.19	935	1100
	3	0.03	0.15	920	1050
	4	0.01	0.12	910	950
	5	0.05	0.23	930	1150
Ti-5Al-2.5Fe	6	0.04	0.18	925	1100
	7	0.06	0.22	980	1059
	8	0.09	0.32	970	1020
Ti-6Al-3.5Mo-1.7Zr-0.2Si	9	0.07	0.32	1120	1300
	10	0.03	0.30	1120	1280
	11	0.08	0.35	1150	1250
	12	0.05	0.30	1100	1290

Table 3. The influence of oxygen and nitrogen on tensile strength of some titanium alloys



7. Nitrogen for ni-ti coupling fabrication

The main application of TiNi shape memory alloys is couplings that join Ti-3Al-2.5V hydraulic tubing in jet aircraft [6]; the principle is illustrated in Fig. 4.




Fig. 4. The NiTi shape-memory alloy coupling, with sealing bands on the inner surface, is machined in the austenitic condition with an inner diameter (ID) smaller than the outer diameter (OD) of the tubes to be joined. The coupling is cooled below MF in liquid nitrogen, and mechanically expanded while martensitic to an ID then, slightly cooled to ambient temperature. The coupling shrinks to fit tightly, locking the coupling and tubing tightly together to form a metal-to-metal seal

The coupling, with sealing bands on the inner surface, is machined in the austenitic condition with an inner diameter (ID) smaller than the outer mechanically expanded while martensitic, to an ID slightly larger than the OD tube [7, 8]. The expanded coupling is stored in liquid nitrogen until ready to install, [9, 10]. Then it is slipped over the tubing ends, using simple tools designed to position the coupling properly. During subsequent warming to ambient temperature, the coupling shrinks to fit tightly. The tubing constrains the coupling from shrinking to its original size, locking the coupling and tubing tightly together to form a metal-to-metal seal [11].

8. Conclusions

Regarding the gas atmosphere processes, in the paper is shown the influence of nitrogen on heat treatment of titanium and other materials like aluminium, copper and steel.

Nitrogen is important in Ti and Ti alloys strengthening also as impurity.

For increasing titanium hardness plasma nitriding and oxy nitriding technologies are suitable.

Nitrogen is used also for Ni-Ti shape memory couplings fabrication.

References

[1]. ***, Materials world, no. 2, p. 25-33, 2001.

[2]. ***, Metalurgia, no. 11, p. 21-22, 2001.

[3]. Dobrescu M., Dumitrescu C., Vasilescu M., *Titanul şi aliajele sale*, Ed. Printech, 2000.

[4]. Okazaki Y., J. Japan Inst. Metals, no 59, vol. 1, p. 1098-1105, 1995.

[5]. Hocheid R., Klima R., Beauvais C., Memoires scientifique, Rev. Metallurg., no. 9, p. 585-590, 1980.

[6]. Yoder G. R., Flores F. H., Eylon D., Metallurgical Transaction, vol. 15A, no. 1, p. 183-187, 1985.

[7]. House J. E., House K. A., Descriptive Inorganic Chemistry, (3rd Edition), p. 197-214, 2016.

[8]. House J. E., House K. A., Descriptive Inorganic Chemistry, (2nd Edition), p. 277-299, 2016.

[9]. Occelli M. L., Auroux A., Kalwei M., Wolker A., Eckert H., Studies in Surface Science and Catalysis, vol. 134, p. 41-58, 2001.

[10]. Aggarwal S., Lyn C. P., Karimi I. A., Computer Aided Chemical Engineering, vol. 31, p. 895-899, 2012.

[11]. Webb G. A., *Encyclopedia of Spectroscopy and Spectrometry*, (2nd Edition), p. 1790-1799, 1999.