

ADDITIVE MANUFACTURING THROUGH 3D PRINTING FDM-FUSED DEPOSIT MODELING OF LUBRICATION RING

Sorin Alexandru FIC $\breve{A}^1,$ Andrei DIMITRESCU^2, Claudiu BABIȘ^2

¹IPCUP Ploiesti, Romania ²Politehnica University from Bucharest, Romania e-mail: fica_sorin@yahoo.com, andrei_dimitrescu@yahoo.com, claudiubab8@gmail.com

ABSTRACT

It presents an element of absolute novelty for industrial scientific research in Romania, the fact that the housing of the washing head and other landmarks of the washing head from the FA100 water well drilling installations. FA125, FH150 and FG40 were made by additive manufacturing by 3D printing with PETG and ABS+ filament.

KEYWORDS: washing head housing, 3D printing, Fused Deposition Modeling, water drilling installation

1. Introduction

The housing of the FG40 washing head costs 1600 lei through classic manufacturing technologies,

now in the 3D printed version of PETG and ABS+, it costs only 120 lei, the labour is zero (see Figure 1), thus a major increase in work efficiency and productivity occurs.



Fig. 1. 3D printed FA100 washing head housing at the end of PETG Material, assembled together with the other 3D printed parts of the FA100 washing head

We are now experiencing some historic moments, for the first time in 70 years of communist and security depravity, Romanian engineers finally have access to their own means of production, represented by 3D printers, now also with high resistance carbon fiber filament, and of machining centres with CNC numerical control, with the status of industrial robots with zero labour.

The manufacture of light water well drilling installations FA75-U, FA100, FA125, FH150 and FG40 represents an absolute degree of novelty for Romania, this research program aligning with the current Re-Industrialization Program of the European Union, generated by the container crisis in China, of the energy, economic and humanitarian crisis and of the crisis of raw materials and materials due to the war in Ukraine, the EU Re-Industrialization program which is carried out in 2 major Development Directions:

A. Additive manufacturing of industrial objects by 3D printing, now also 3D printing by printing high resistance parts with FDM (Fused Deposits Modeling) technology, with Carbon Fiber filament, as in racing cars, with the flow limit Sigma_C = 400



MPa, at unbeatable prices, because 3D Printers have the status of Industrial Robots, with Zero labour; And in Romania a 3D printer has reached extremely low prices, a 3D printer now costs 1500 lei, for example Creality Ender 3 V2. One of the research institutes in the bidding consortium recently acquired a 3D printer with high strength carbon fiber filament, the MakerBot Method X CF Carbon Fiber.

B. The subtractive manufacturing of industrial objects by chipping processing in high-alloy highstrength steels on 3- and 4-axis Numerical Control CNC Machining Centers, and on 2-axis Numerical Control Lathes, at unbeatable prices, because the Centers of CNC processing has the status of industrial robots, with almost zero labour. And in Romania mini CNC machining centers with steel cutting possibilities have arrived at very low prices, for example a CNC 6090 4-axis machining center, with P = 1.5 KW motor, with steel machining possibilities, now costs only 18 000 lei. These FA75-U, FA100, FA125, FH150 and FG40 lightweight water well rig designs align with the two EU development directions in that high strength water well rig parts can be 3D printed with fiber filament of carbon, like in racing cars [1].

2. Fabrication

Landmark "Oil Ring", No. Drawing FG40-04.05.14.0 was additively manufactured by FDM 3D printing with ABS+ filament according to the drawing in Figure 2.

Figure 3 shows the 3D modeling in the Autodesk Fusion 360 program of the "Lubrication Ring" landmark, which results in the STL format file for "slicing" before its 3D printing.

Figure 4 shows the 3D slicing modeling of the landmark, using the slicing program, Ul-timaker Cura 4.13.1

Figures 5 and 6 show the slicing settings of the top cap landmark.

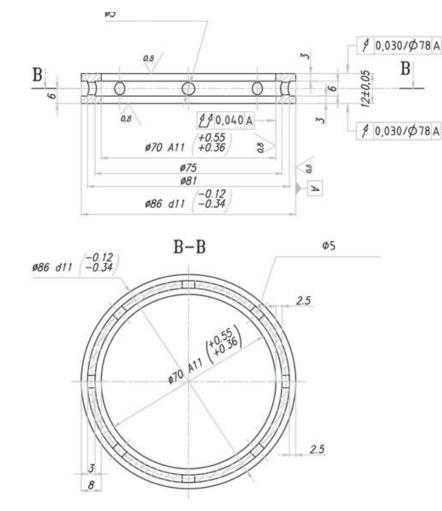


Fig. 2. Execution drawing – lubrication ring



THE ANNALS OF "DUNAREA DE JOS" UNIVERSITY OF GALATI FASCICLE IX. METALLURGY AND MATERIALS SCIENCE N°. 2 - 2023, ISSN 2668-4748; e-ISSN 2668-4756 Article DOI: <u>https://doi.org/10.35219/mms.2023.2.06</u>



Fig. 3. 3D modeling in the Autodesk Fusion 360 program of the oil ring landmark, resulting in the STL format file for "slicing" before its 3D printing

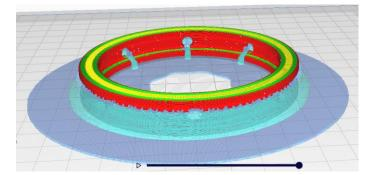


Fig. 4. 3D slicing modeling of the top cap landmark, using the slicing program, Ultimaker Cura 4.11

nt settings				>	
Super Qua	ality - 0.12mm			* ~	
𝒫 Search settings				\equiv	
Quality				~	
Layer Height	c	5	0.2	mm	
Walls				\sim	
Wall Thickness	5	f_{\star}	2.0	mm	
Wall Line Count			5		
Horizontal Expansion			0.0	mm	
Z Seam Alignment		5	Random	~	
Top/Bottom				<	
🔀 Infill				~	
Infill Density		5	25.0	96	
Infill Pattern			Cubic	~	
Material				~	
Printing Temperature		f_{\star}	260.0	°C	
Build Plate Temperature	Ĉ	5	110.0	°C	
C Speed				<	
Travel				<	
Cooling				<	
Support				~	
Recommended					
	🕒 3 hor	3 hours 49 minutes			0
	31g · 1	0.23m	1		
		c	ave to Disk		~

Fig. 5. The slicing settings of the grease ring reference



THE ANNALS OF "DUNAREA DE JOS" UNIVERSITY OF GALATI FASCICLE IX. METALLURGY AND MATERIALS SCIENCE N°. 2 - 2023, ISSN 2668-4748; e-ISSN 2668-4756 Article DOI: <u>https://doi.org/10.35219/mms.2023.2.06</u>

rint settings					×
Super Quality - 0.12		*	~		
𝒫 Search settings	\equiv				
Printing Temperature		f_{\star}	260.0	°C	
Build Plate Temperature		5	110.0	°C	
(?) Speed				<	
🗳 Travel				<	
X Cooling				<	
Support				\sim	
Generate Support	Õ	5	~		
Support Structure	Õ	5	Tree	\sim	
Tree Support Branch Angle		Õ	40.0	0	
Support Placement	Õ	5	Everywhere	~	
Support Overhang Angle		Õ	45.0	٥	
🕁 🛛 Build Plate Adhesion				~	
Build Plate Adhesion Type	Õ	5	Raft	~	
Dual Extrusion צל				<	
A Experimental				\sim	
Use Adaptive Layers	Õ	5	~		
Adaptive Layers Maximum Variation	Õ	5	0.08	mm	
Adaptive Layers Variation Step Size		Õ	0.04	mm	
< Recommended					
C	3 ho	urs 4	9 minutes		í
Ø	31g · 1	0.23m	1		
			ave to Disk		~

Fig. 6. The slicing settings of the grease ring reference

Parameters:

The main slicing settings for the "Grease Ring" feature in Cura 4.13.1 were as follows:

- Layer height = 0.2 mm;
- Wall thickness = 2 mm;
- Z-Seam Alignment = Random;
- Infill density = 25;
- Infill Pattern = Cubic.
- Material = ABS+:
 - Printing Temperature= 260 °C;
 - Build Plate Temperature= 110 °C.

Generate Support = Yes:

- Support Structure = Tree;
- Tree Support Branch Angle = 40° ;
- Support Placement = Everywhere;

- Support Overhang Angle = 39°;
- Build Plate Adhesion Type = Raft.

Experimental:

- Use Adaptive Layers = Yes;
 - Adaptive Layers Maximum Variation = 0.08 mm;
 - Adaptive Layers Variation Step Size = 0.04 mm;
 - Printing the milestone "Anointing Ring" took 3 hours and 49 minutes. and consumed 31 g of ABS+ filament.

Figure 7 shows the 3D printed landmark, using ABS+ filament, on the Creality 3D printer, Ender 3 V2.




Fig. 7. Lubrication ring landmark, 3D printed using ABS+ filament, on Creality 3D printer, Ender 3 V2



THE ANNALS OF "DUNAREA DE JOS" UNIVERSITY OF GALATI FASCICLE IX. METALLURGY AND MATERIALS SCIENCE N°. 2 - 2023, ISSN 2668-4748; e-ISSN 2668-4756 Article DOI: <u>https://doi.org/10.35219/mms.2023.2.06</u>

Conclusions

FA100 washing head housing, 3D printed from PETG material (housing body) and ABS+ (Caps, grease rings, reduction assembly Gas thread Rp2"-M60x2 thread-M60x2 Dutch nut-Dual hose DN50 mm) worked perfectly, without damage and no drilling fluid leaks, during experimental drilling of a water well with the FA125-FG40 drilling rig.

The samples for experimenting with the washing head FA100, with landmarks manufactured additively by 3D printing, were made by integrating it into the water well drilling rig with hydraulic drive FA125-FG40, by drilling with it a water well with a depth of H = 20 m and diameter D = 230 mm, by the "rotaryhydraulic drilling method with direct circulation of drilling fluid, and by maintaining a circulation of abrasive drilling fluid through the washing head FA100 and through the inside of the drill rod gasket, for a week.

The realization of the landmark "Lubrication ring" with the help of 3D printing is an experimental achievement that in 3 hours and 49 minutes can put the drilling rig back into operation by replacing the original part. Practical tests have shown that this landmark fulfils the main function of the part made of classic materials by classic technologies.

The main advantages of 3D printing for the manufacture of the "Lubrication ring" landmark are:

- Possibility of fabrication without the use of bulky machine tools that cannot move to the drilling location. This printer only needs one power source. - The qualification of the personnel serving the printed matter. With multidisciplinary training a single operator can program the printer and make and replace the part.

- The multitude of landmarks that can be made using the same printer.

- Economy of energy and raw materials.

Acknowledgement

This work was carried out through the Nucleu Program within the National Research Development and Innovation Plan 2022-2027, implemented with the support of MCID, contract no. 42N/2023, project no. PN23140101.

We also thank the external collaborators from the Politehnica University of Bucharest.

References

[1]. Fica Sorin Alexandru, Realizarea unei instalații inovative de foraj hidrogeologic cu acționare hidraulică a sistemului de manevră si acționare mecanică a capului de foraj de tip FA125, Programul cercetare NUCLEU, 2017.

[2]. Jiang J., Machine learning integrated design for additive manufacturing, Springer, vol. 33, 2022.

[3]. Žukas V., Jonas A. Zukas, An Introduction in 3D Printing, First Edition Design Publishing Inc., 2015.

[4]. Aamer Nazir, et al., Multi-material additive manufacturing: A systematic review of design, properties, applications, challenges, and 3D printing of materials and cellular metamaterials, Elsevier Ltd., vol. 226, 2023.

[5]. France A. K., Make: 3D Printing, the Essential Guide to 3D Printers, Maker Media, 2020.